
Data 8 Lab 01 January 22, 2025

Tim Xie xie@berkeley.edu







outline

intro & logistics

1

about me

intro to data 8

course policies

resources & other important stuff

diaa	incian	works	hoot
UISCU	1221011	WOIKS	neel

lab notebook

2



about me

sophomore, studying cs & applied maths


born and raised in new zealand

i love hiking, camping, travelling!

some hobbies: speedcubing, photography, design, building custom PCs & keyboards, table tennis

on campus: ML@B, NT@B, Cal Cube Club, ml research @ BAIR

Feel free to reach out to me via xie@berkeley.edu any time if you have questions about Data 8!





visiting TAs & tutors

just for today, Aileen, Alex & Leo are joining us for this lab!

Aileen is Data 8's Grading Lead, and Alex & Leo are tutors this semester



what is Data 8?

the best class on campus!

we learn what data science is & how to use data science as an important tool for virtually every field in our current world

you'll learn three crucial parts of data science:

- 1. programming (with Python) and computational thinking
- 2. statistics & probability
- 3. working with data and using computation for statistical processing

data science is done through exploration (collection & visualisation), inference (drawing conclusions from data with statistics) and prediction (making guesses about unseen data with machine learning)



icebreakertime!

in groups of around 5: introduce yourselves (name, where you're from, major, ...) what's the coolest place you've travelled to? and what's the place you want to travel to most?



lab policy

regular lab

80% attendance, 20% lab notebook test cases submit notebook to Gradescope by Friday **5pm** deadline 2 lab drops for <u>extenuating circumstances</u>

You can only switch option twice. Either during first week of lab sections, or after midterm scores have been released.

self-service lab

100% lab notebook test cases submit assignment to Gradescope by Friday **5pm** deadline 2 lab drops



homework policy

released on Thursday, due following Wednesday at 5pm

early submission bonus of 5 points if made 24 hours before deadline

2 homework drops for <u>extenuating circumstances</u>



project policy

3 projects throughout the semester, each having a checkpoint

you can have a project partner, from your lab section

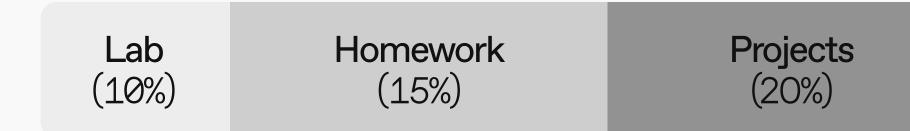
early submission bonus of 5 points if made 24 hours before deadline

no project drops, you have 2 weeks for each project, use your time wisely!

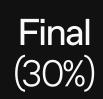


grading breakdown

course components are labs, homeworks, projects and exams











DSP accomodations

please submit your DSP letters as soon as you can, as assignments will have their deadlines automatically extended for you!

reach out to <u>data8@berkeley.edu</u> if you have any questions



submitting work

make sure you submit work correctly, or you will not get the correct credit

submission walkthrough



so many resources

office hours, tutoring sections, and more... tutoring sections start week 3 OH calendar can be found on the website

everything is on <u>data8.org</u>



OISCUSSION Worksheet

discussion worksheets can be found on <u>data8.org</u>

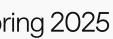
xie@berkeley.edu Tim Xie



1 class sizes

Which of the following numbers is the closest to the average size of all undergraduate Berkeley classes in the 2023-2024 academic year?


30 40 50 60 70 80 90



1 class sizes

Which of the following numbers is the closest to the average size of all undergraduate Berkeley classes in the 2023-2024 academic year?

30 40 50 60 70 80 90



2 popular degrees

In the 2023-2024 academic year, close to half of all undergraduate degrees at Berkeley were awarded to students in the 10 largest major programs.

The top five (in decreasing order) are CDSS Computer Science, CDSS Data Science, Economics, MCB, and EECS. What are the next five?



2 popular degrees

In the 2023-2024 academic year, close to half of all undergraduate degrees at Berkeley were awarded to students in the 10 largest major programs.

The top five (in decreasing order) are CDSS Computer Science, CDSS Data Science, Economics, MCB, and EECS. What are the next five?

Business Administration (425), Political Science (403), Psychology (359), Sociology (273), and Media Studies (258).

For those curious, the numbers for the top five were CDSS Computer Science (891), Data Science (846), Economics (678), MCB (637), and EECS (510).



3 healthy living

"Life expectancy at birth" (LEB) measures roughly how many years a newborn baby is expected to live, and is a commonly used metric to quantify the health of a population.

What two states would you expect to have the highest LEBs among all states in the US?



3 healthy living

"Life expectancy at birth" (LEB) measures roughly how many years a newborn baby is expected to live, and is a commonly used metric to quantify the health of a population.

What two states would you expect to have the highest LEBs among all states in the US?

Hawaii (81.3) and California (80.9), but there is some uncertainty in these predictions. Connecticut and Minnesota are at 80.8.



4 worldwide

Picking from the list of numbers below, fill in the numbers that you expect to be the closest to the 2019 LEB of the United States as well as the world.

69 71 73 75 77 79



4 worldwide

Picking from the list of numbers below, fill in the numbers that you expect to be the closest to the 2019 LEB of the United States as well as the world.

69 71 73 75 77 79

United States: 78.5, World: 73



discussion worksheet

mywebsite, <u>xie.nz/d8</u>

all my resources (such as these slides) can be found on my website, xie.nz/d8

Tim Xie xie@berkeley.edu



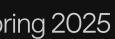


lab notebook

lab notebooks can also be found on data8.org

xie@berkeley.edu Tim Xie





that's it for Lab 1! feel free to leave once finished thanks for coming

all my resources (such as these slides) can be found on my website, <u>xie.nz/d8</u>

xie@berkeley.edu Tim Xie

